

HIEX High-Expansion Foam Generators

Features

- UL Listed and CE Marked
- FM Approved models available
- LNG specific models available
- Water-powered so no electrical power is required
- Foam capacities of up to 847 m³/min (29,900 cfm)

Application

SKUM HIEX High-Expansion Foam Generators are intended for use in total flooding or local application high-expansion foam systems. Total flooding high-expansion foam systems are commonly used to protect the following hazards:

- Flammable liquid storage areas
- Hazardous waste storage areas
- Ship holds
- Engine rooms

Local application foam systems are commonly used to protect aircraft hangars. High-expansion foam systems are also frequently used to protect LNG facilities. These systems are typically used to control the vaporization rate of LNG spills or reduce the intensity of LNG fires by controlling the rate of vapor release.

Note: High-expansion foam generators used in LNG applications typically require expansion ratios of approximately 500:1.

Description

SKUM HIEX High-Expansion Foam Generators produce large volumes of foam by coating a stainless steel perforated metal screen with high-expansion foam solution and expanding it with airflow generated by a water-powered fan. When used with SKUM METEOR-X 2% High-Expansion Foam Concentrate, these generators are capable of producing finished foam with expansion ratios from 450:1 up to 987:1, depending on the model and operating pressure.

Protective Coatings

Standard generator model housings are constructed of galvanized or bare carbon steel base material and are painted using a UL Listed paint system. All fans are painted using a marine-grade powder paint system tested to a minimum of 3,000 hours in salt spray corrosion testing to ensure adherence and durability. LNG generator models are constructed of pickled and passivated 316L stainless steel for corrosion resistance is the most challenging environments. Stainless steel foam screens are not painted to avoid inhibiting foam production.



Approvals and Certifications

UL Listed

SKUM High-Expansion Foam Generators are UL Listed for use with the SKUM METEOR-X 2% High-Expansion Foam Concentrate.

FM Approved

The HIEX-5A, HIEX-15A, and HIEX-27 models are FM Approved for use with SKUM METEOR-X 2% High-Expansion Foam Concentrate.

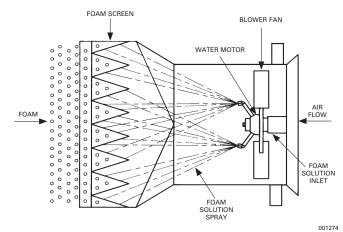
CE Marked

All models are CE Marked in conformance with the Machinery Directive 2006/42/EC.

Operation and Maintenance

Refer to the SKUM HIEX High-Expansion Foam Generator Operation and Maintenance Manual for detailed procedures on installation, operation, and maintenance. A printed copy of this manual is included with every generator.

Foam Generator Components



Tyco Park | Grimshaw Lane | Newton Health | Manchester | M40 2WL | Tel: +44 (0) 161 259 4000 | www.skum.com © 2018 Johnson Controls. All rights reserved. All specifications and other information shown were current as of document revision date and are subject to change without notice. | Form No. FDS-2016072-02



Materials of Construction

SKUM HIEX High-Expansion Foam Generators are manufactured from a combination of carbon steel, stainless steel, and brass components. For materials of construction of the major components, see the following table:

Component	Material								
Model	Standard Models:	Standard Models:	LNG Models:						
	HIEX-2A,	HIEX-2A, HIEX-27							
	HIEX-5A,		HIEX-5A LNG,						
	HIEX-15A,		HIEX-20 LNG						
	HIEX-20								
Housing	Galvanized Steel	Galvanized Steel	316L SS, Pickled and Passivated						
Foam Screen	201, 302, or 304 SS	201, 302, or 304 SS	316 or 316L SS						
Fan	Carbon Steel*	Carbon Steel*	Carbon Steel*						
Water Motor	Brass	Cast Iron/Bronze	Brass						
Nozzle(s)	Brass	Brass	Brass						

*Carbon Steel fans are powder painted with a durable, marine-grade paint system for corrosion resistance.

Performance Data

UL Listed Performance (METEOR-X 2%)										
	Part		UL Listed	Inlet Pressure		Flow Ra	Flow Rate		Foam Output	
Generator	Model	Number	Orientation	bar	psi	Lpm	gpm	m³/min	cfm	Expansion Ratio
			Horizontal or Vertical	3.4	50	132	35	62	2188	468
HIEX-2A	Standard	438481		5.2	75	159	42	77	2727	486
	LNG	438488		6.9	100	189	50	85	3010	450
	Standard	438482	Horizontal or Vertical	3.4	50	231	61	189	6,658	816
HIEX-5A		+00+02		5.2	75	284	75	266	9,383	939
	LNG	438489	or vertical	6.9	100	329	87	302	10,655	916
		438483	Horizontal or Vertical	2.8	40	409	108	343	12,121	840
	Chandrad			3.4	50	450	119	410	14,491	911
HIEX-15A	Standard			5.2	75	549	145	542	19,141	987
				6.9	100	640	169	617	21,796	965
		ard 438485	Horizontal or Vertical	2.8	40	803	212	383	13530	477
	Standard			3.4	50	901	238	418	14746	463
HIEX-20				5.2	75	1113	294	538	19007	484
	LNG 438492	438492		6.9	100	1279	338	640	22598	500
		Standard 438487	Horizontal or Vertical	2.8	40	685	181	575	20,295	839
	Chandrad			3.4	50	768	203	679	23,965	883
HIEX-27	Standard			5.2	75	920	243	773	27,303	840
				6.9	100	1,045	276	816	28,802	781

Notes: METEOR-X 2% concentrate should not be used for salt water applications.

Performance Data (Continued)

			FM Appr	oved Pe	rformance	(METEOR-	X 2%)			
Generator Model		Part Number	FM Approved	Inlet Pressure		Flow Rate		Foam Output		Expansion Ratio
			Orientation	bar	psi	Lpm	gpm	m³/min	cfm	
		100.100	– Horizontal	2.8	40	208	55	114	4020	547
	Standard	438482		3.4	50	235	62	147	5184	625
HIEX-9A	HIEX-5A LNG 438	400.400		5.2	75	288	76	216	7632	751
		438489		6.9	100	333	88	221	7794	662
			2.8	40	405	107	270	9540	667	
			Horizontal	3.4	50	450	119	344	12150	764
HIEX-15A Standard	Standard	438483		5.2	75	562	149	484	17100	861
				6.9	100	659	174	546	19296	829
				2.8	40	697	184	554	19548	795
HIEX-27 Standard		400407	Horizontal or Vertical	3.4	50	765	202	612	21600	800
	Standard	andard 438487		5.2	75	924	244	766	27036	829
				6.9	100	1060	280	847	29916	799

Notes: METEOR-X 2% concentrate should not be used for salt water applications.

System Calculation for Total Flooding

Building

- Light steel construction
- Non-sprinklered

Hazard

Low density combustibles

Fill Time

As stated in NFPA 11, the fill time for a non-sprinklered building of light steel construction and a hazard of low density combustibles is a maximum of 3 minutes (T).

Building Area

30.5 m (100 ft) × 9.1 m (30 ft) = 278 m² (3,000 ft²)

Building Height

3 m (10 ft) = Volume (V) of 850 m³ (30,000 ft³)

Calculation Without Sprinklers

- $\mathsf{R} \quad = \quad (\mathsf{V}/\mathsf{T}) \times \mathsf{C}_{_{\mathsf{N}}} \times \mathsf{C}_{_{\mathsf{L}}}$
- R = Rate of Discharge in cfm
- V = Submergence Volume in ft³
- T = Submergence Time in minutes
- C_N = Compensation for normal shrinkage (1.15, constant)
- C₁ = Compensation for leakage
 - 1.0, no leakage
 - 1.2, moderate leakage
- $R = (30,000 \text{ ft}^3 / 3 \text{ min}) \times 1.15 \times 1 = 10,000 \times 1.15 \times 1$
 - = 11,500 cfm required

11,500 cfm/6,658 cfm per HIEX-5A @ 50 psi = 1.73 generators

Metric Calculation

- $R = (850 \text{ m}^3 / 3 \text{ min}) \times 1.15 \times 1$
 - = 283.3 × 1.15 × 1
 - = 326 m³/min required

326 m³/min / 189 m³/min per Metric HIEX-5A @ 3.4 bar = 1.73 generators

Therefore, use two HIEX-5A generators at 6,658 cfm (189 $\ensuremath{\mathsf{m}^3/\mathsf{min}}\xspace)$ each.

System Calculation for Local Application

Group II aircraft hangar using outside air to generators.

Hangar to be protected

- Group II hangar measuring 3066 m² (33,000 ft²)
- Sprinkler system (wet pipe) for 6.9 Lpm/m² over 465 m² (0.17 gpm/ft² over 5000 ft²)

Fill time

As stated in NFPA 409, fill depth of 0.9 m (3 ft) within one minute (T) with sufficient foam concentrate for 12 minutes total.

Building Area

45.7 m × 67.1 m = 3066 m² (150 ft × 220 ft = 33,000 ft²)

Foam Volume (V)

3,065.8 m2 x .9144 m = 2803 m³ (33,000 ft² x 3 ft = 99,000 ft³)

Calculation With Sprinklers

- $R = ([V/T] + R_s) \times C_N \times C_A^* \times C_L$
- R_s = Rate of foam breakdown by sprinklers 10 cfm/gpm × sprinkler system discharge in gpm (0.075 m³/min/Lpm × sprinkler discharge in Lpm)
- C_N = Compensation for normal shrinkage (1.15 constant)
- C_A* = Compensation for inside air (1.20 constant)
- C_L = Leakage factor (not required for local application systems)
- $R = ([99,000 \text{ ft}^3 / 1 \text{ min}] + 8500 \text{ cfm}) \times 1.15$
 - = 107,500 × 1.15
 - = 123,625 cfm minimum required

123,625 cfm / 27,303 cfm per HIEX-27 @ 75 psi

= 4.53 generators

Metric Calculation

- $R = ([2803 \text{ m}^3 / 1 \text{ min}] + 241 \text{ m}^3/\text{min}) \times 1.15$
 - = 3044 × 1.15
 - = 3501 m³/min minimum required

3501 m³/min / 773 m³/min per HIEX-27 @ 5.2 bar = 4.53 generators

Therefore, use five HIEX-27 generators at 27,303 cfm (773 m^3 /min) each.

*Inside air may be used with AHJ approval. When using inside air, Johnson Controls recommends using the 20% compensation factor (C_A) noted in the calculation for R. Contact Johnson Controls Technical Services with questions on use of inside air for high-expansion foam systems.

Ordering Information

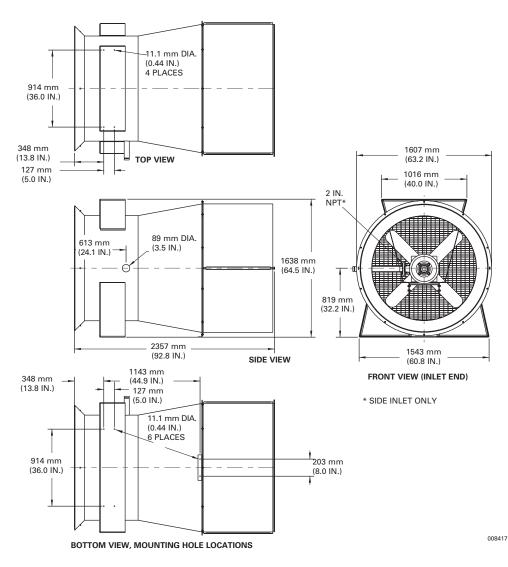
Standard Models (Carbon Steel Construction)

Part	Generator	Weight	
Number	Model	(kg) lb	2% Approvals
438481	HIEX-2A	33 (73)	UL, CE
438482	HIEX-5A	116 (255)	UL, FM, CE
438483	HIEX-15A	180 (397)	UL, FM, CE
438485	HIEX-20	180 (397)	UL, CE
438487	HIEX-27	327 (720)	UL, FM, CE

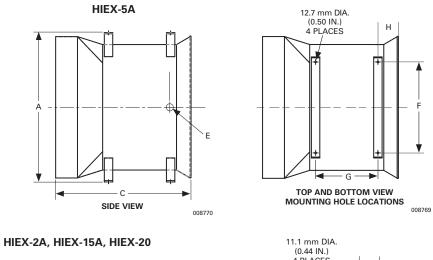
LNG Models (Stainless Steel Construction)

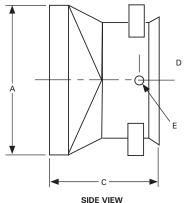
Part	Generator	Weight	
Number	Model	(kg) (lb)	2% Approvals
438488	HIEX-2A LNG	33 (73)	UL, CE
438489	HIEX-5A LNG	116 (255)	UL, FM, CE
438492	HIEX-20 LNG	180 (397)	UL, CE

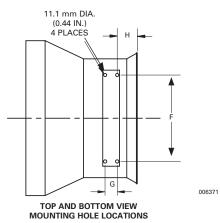
HIEX-27 Dimensions



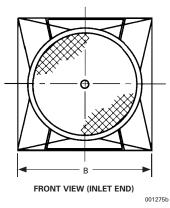
General Dimensions







ALL SQUARE OUTLET MODELS



	А	В	С	D	Е	F	G	Н
Model	<u>mm (in.)</u>	mm (in.)	mm (in.)	<u>mm (in.)</u>	NPT – in.	<u>mm (in.)</u>	<u>mm (in.)</u>	<u>mm (in.)</u>
HIEX-2A	635 (25.0)	635 (25.0)	764 (30.1)	99 (3.9)	1.0	406 (16.0)		83 (3.3)
HIEX-5A	1130 (44.5)	1069 (42.1)	1024 (40.3)	154 (6.4)	1.5	686 (27.0)	470 (18.5)	156 (6.1)
HIEX-15A	1629 (64.0)	1629 (64.0)	1178 (46.0)	219 (8.5)	2.0	914 (36.0)	127 (5.0)	213 (8.0)
HIEX-20	1629 (64.0)	1629 (64.0)	1178 (46.0)	219 (8.5)	2.0	914 (36.0)	127 (5.0)	213 (8.0)

Note: The converted values in this document are provided for dimensional reference only and do not reflect an actual measurement. SKUM, and the product names listed in this material are marks and/or registered marks. Unauthorized use is strictly prohibited.